

A BETTER FUTURE STARTS WITH YOUR VOICE

- An overview of the health and well-being of the children and youth in Sacramento County.
- Help inform services to strengthen families and improve the well-being of children and youth in our county.







WHAT DO YOU
THINK ABOUT
THE DATA
PRESENTED?

2.
HOW DOES IT
RELATE TO
YOUR FAMILY?


3.
WHAT
SHOULD BE
CELEBRATED?

4.
WHAT CAN BE
DONE BETTER?



Zoom Polls should pop up on your screen in a grey box

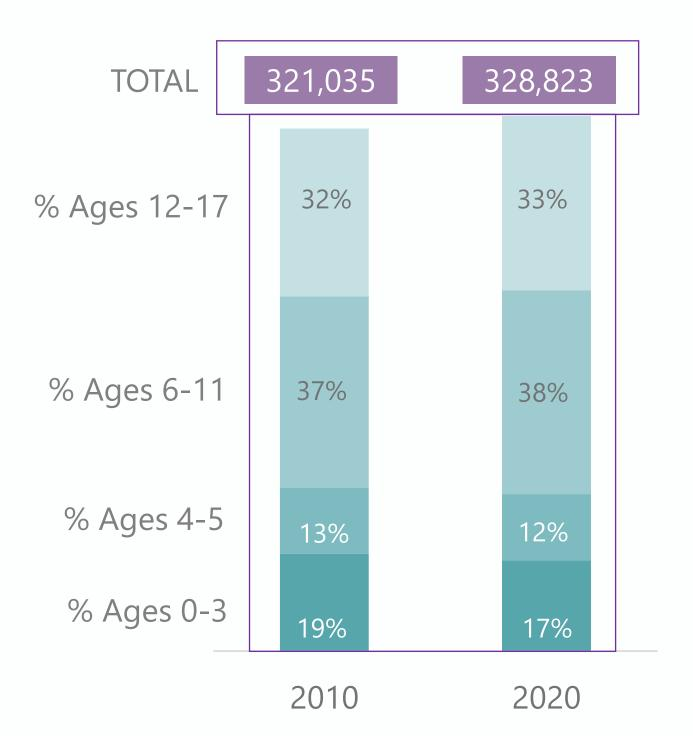
- 1. Please read the question(s) carefully
 - 2. Make your selection(s)
 - 3. Click "Submit"



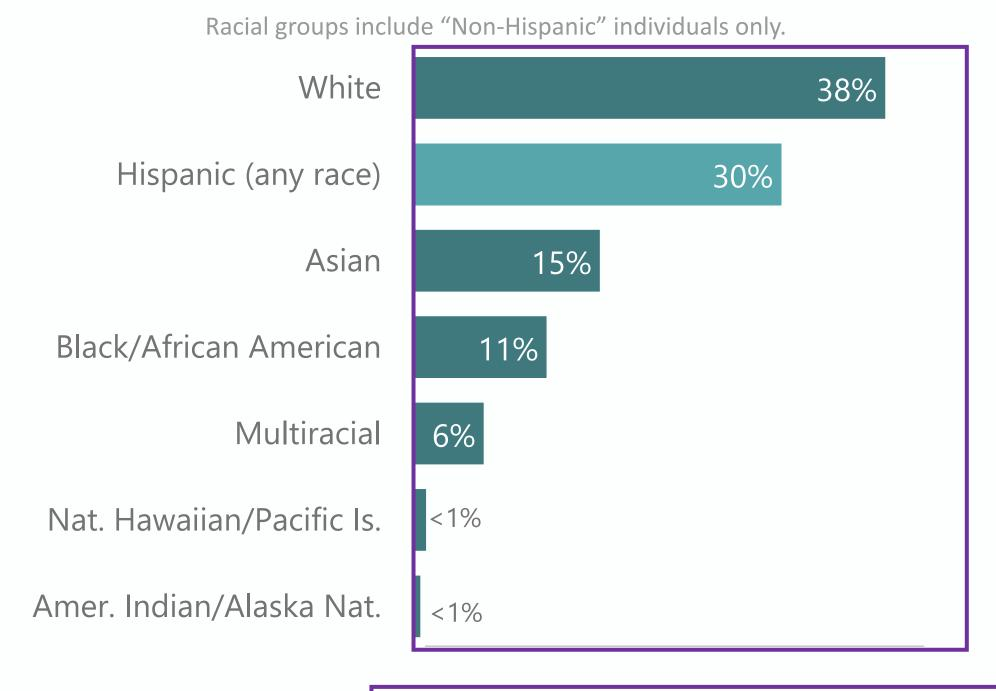
FAMILY+ COMMUNITY DEMOGRAPHICS

Sacramento Co. Population Trends

Total Population of Children & Youth by Percent of Age Group

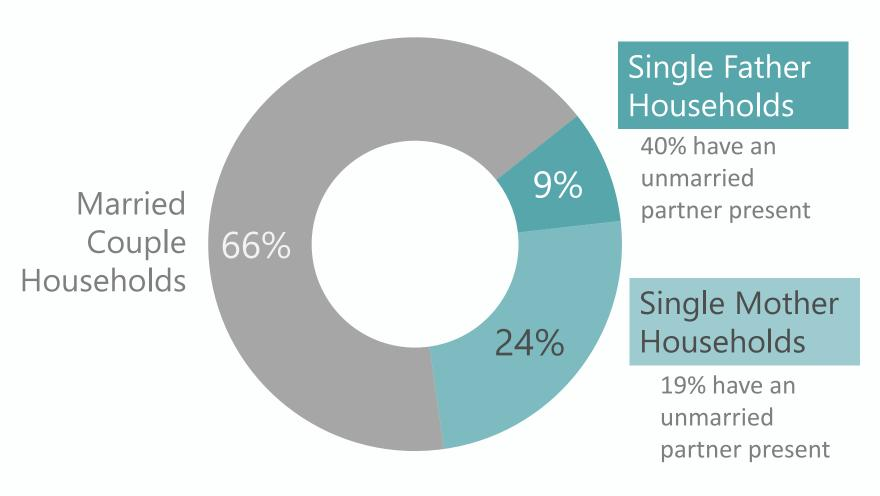


Percent of 2020 Total Population Ages 0-18 By Race and Ethnicity

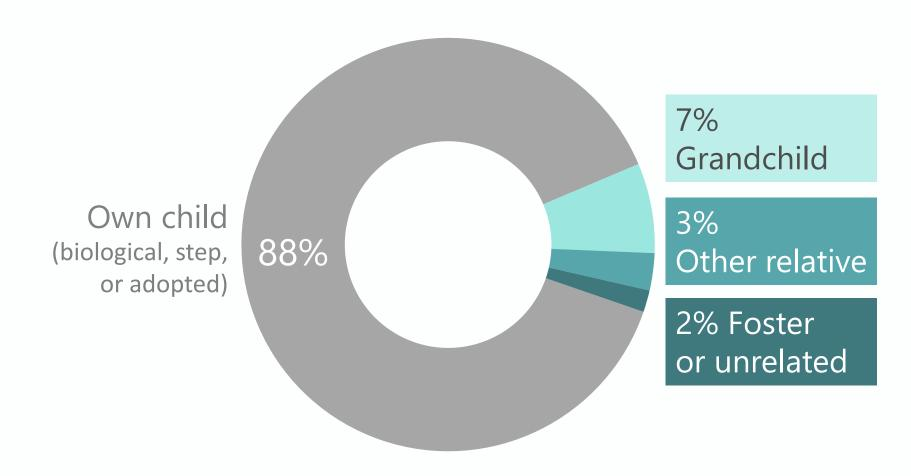


Sacramento Co. Household Types with Children Under 18 years

Children Living in Types of Household



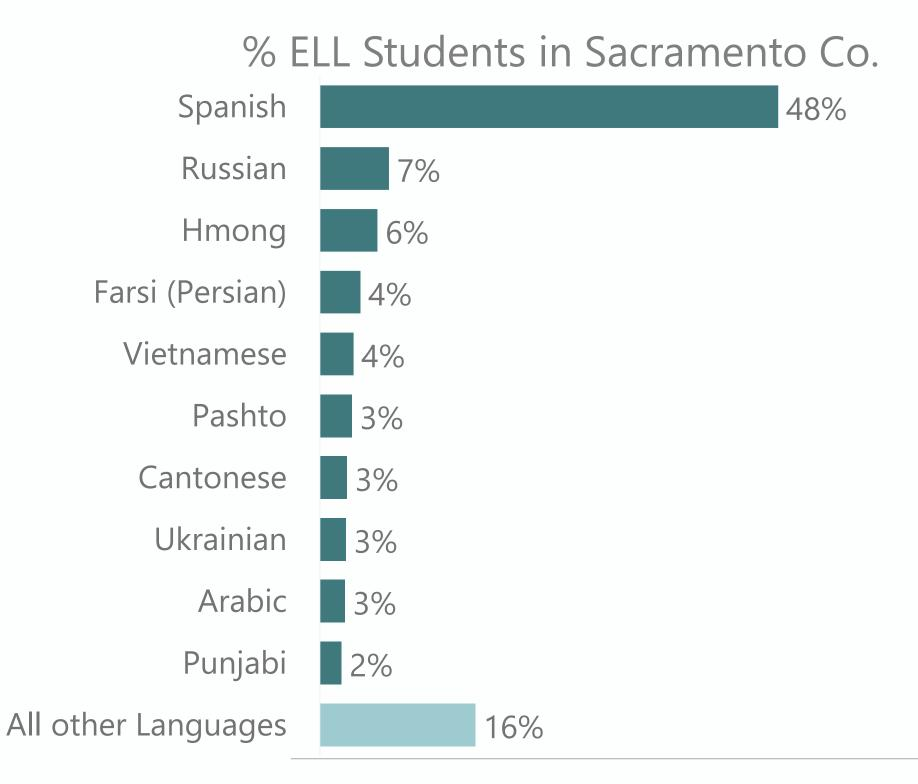
Child's Relationship to Head of Household



Sacramento Co. Non-English Languages Top Ten ELL Languages Spoken at Home

43,406 students
were enrolled as an
English Language Learner
in Sacramento County
(19/20)

All students in ELL: 17% | Sacramento Co. 19% | California




Sacramento Co. Special Needs Special Education Enrollment & Disability

32,199 students K-12
were enrolled in
Special Education
in Sacramento County
(18/19)

All students in Special Ed.
13% | Sacramento Co.
13% | California

% of Special Education Students Enrolled



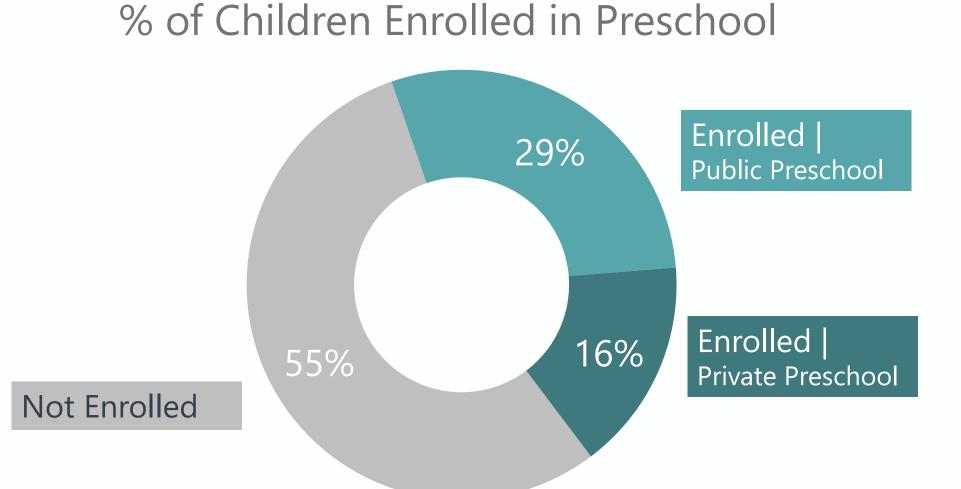


EDUCATION

Sacramento Co. Preschool Enrollment Children Ages 3-4

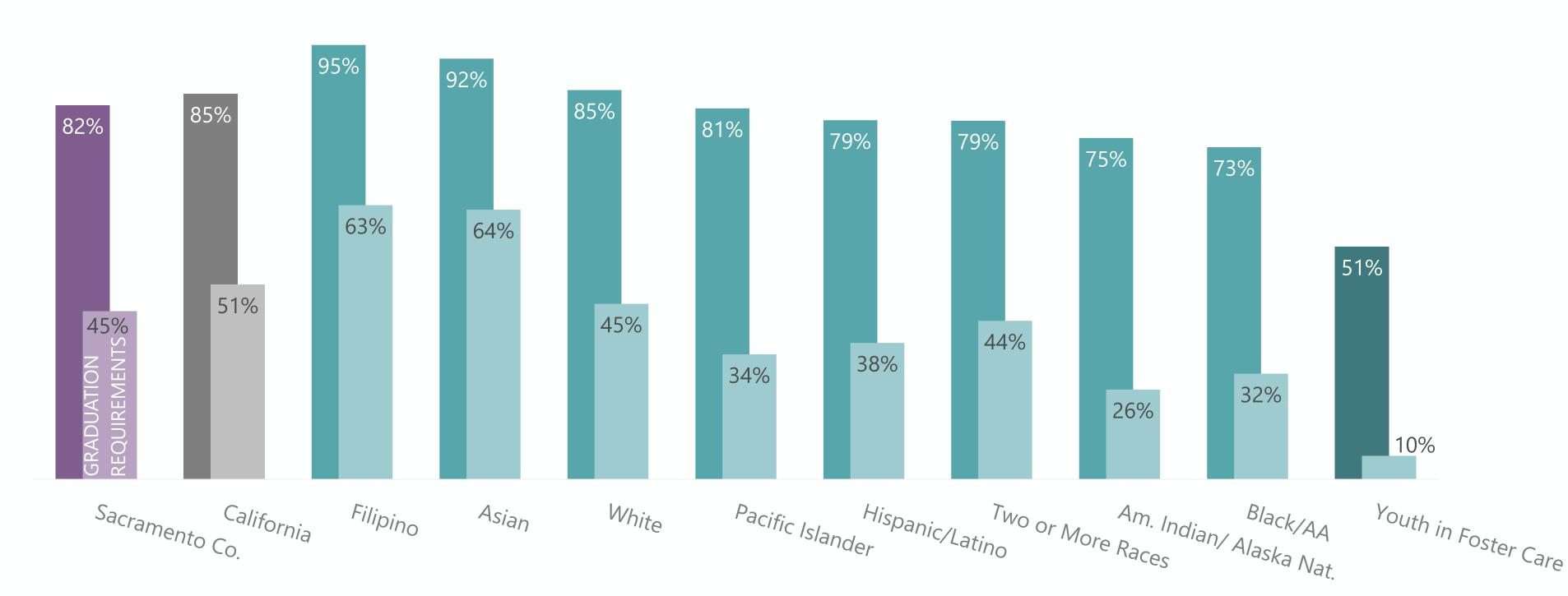
In 2018, there were 41,005 3-4 year olds in Sacramento County

All 3-4 year olds in Preschool 45% | Sacramento Co. 49% | California



Sacramento Co. High School Students

Percent of Students Graduating & Percent of Graduates Meeting CSU/UC Requirements



Sacramento Co. Suspension Rates by Race and Ethnicity of Students






Zoom Polls should pop up on your screen in a grey box

- 1. Please read the question(s) carefully
 - 2. Make your selection(s)
 - 3. Click "Submit"

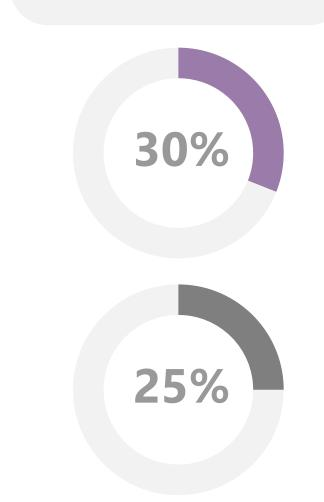
FAMILY ECONOMIC WELL-BEING



Children living below the federal poverty level

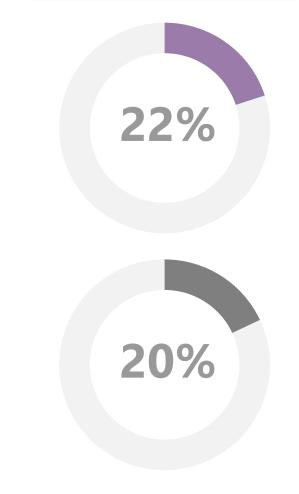
Renters paying more than 30% of their income on housing

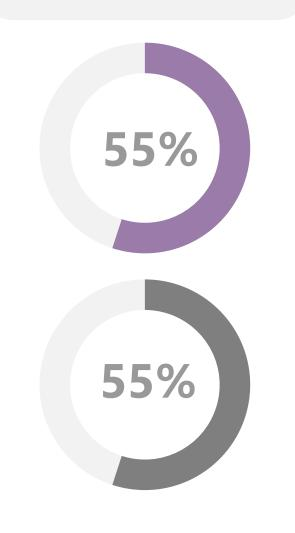
Students eligible for Free and Reduced-Price Meals

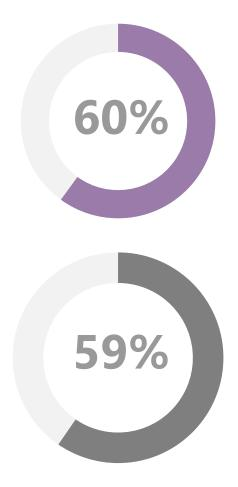


SACRAMENTO

CALIFORNIA







Sacramento County Child Care

173,203 Children with Working Parents Need Child Care

> Space Not Available 74% (128,170 Children)



Space Available 26% (45,033 Children)

There are 1,690 licensed facilities with 45,033 total spaces available in Sacramento Co.

Type of Licensed Child Care Available 73% | Child Care Centers 27% | Family Child Care Homes

Monthly Cost of Child Care in Sacramento Co.

Child Care Centers

Infant \$1,187 Preschool \$826

Family Child Care Homes

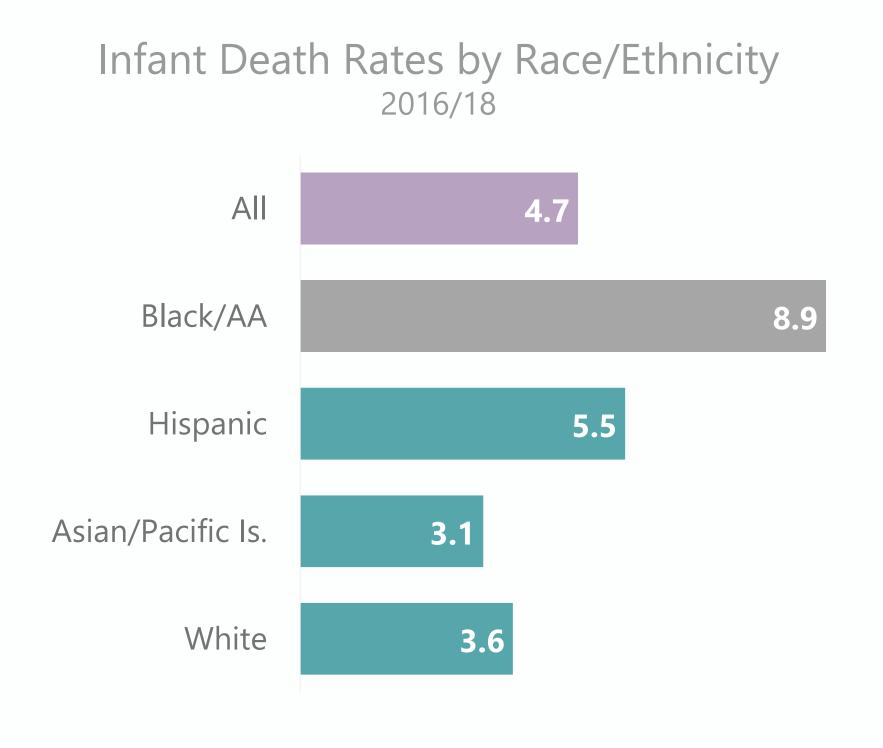
Infant \$800 Preschool \$746

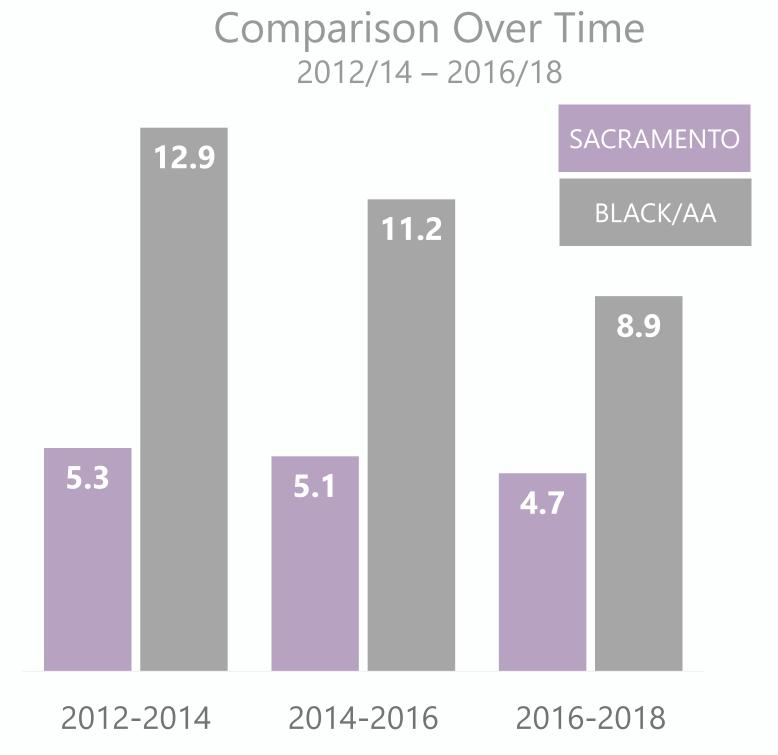


SAFETY

Sacramento Co. Infant Death Rates

Infant deaths for every 1,000 live births | 3-Year Rolling Averages

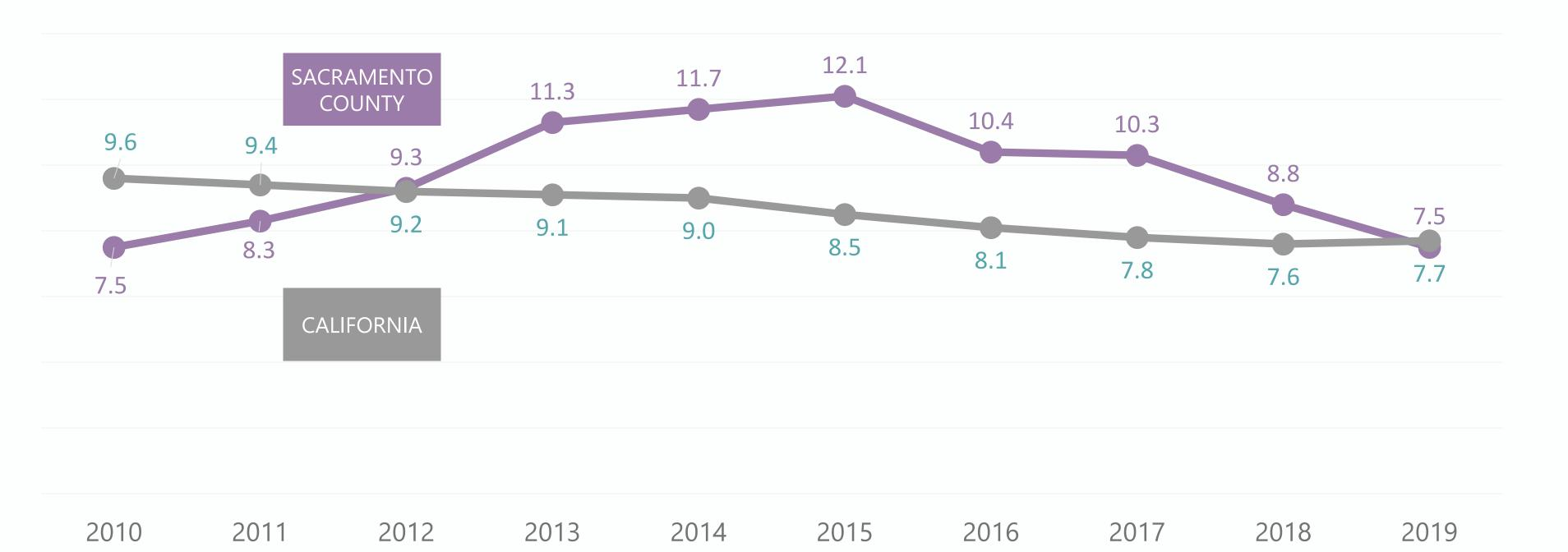




Sacramento County Child Public Health | 2012 - 2018

Sacramento Co. Child Abuse & Neglect

Rate* of Confirmed Cases



^{*}Rate per 1,000 children ages 0-17

Sacramento Co. Domestic Violence

WEAVE receives over
6,500 calls a year
seeking support for
domestic violence
situations.



5,069 domestic violence
calls were made to
law enforcement agencies
in Sacramento County;
of these calls,
50% involved a weapon

Sacramento Co. Homelessness

Families & Children

20% of those who reported homelessness were families with children.

52% of the families who reported homelessness were unsheltered.

This is 5x higher than the national average

of 5-10% of families reporting being unsheltered.

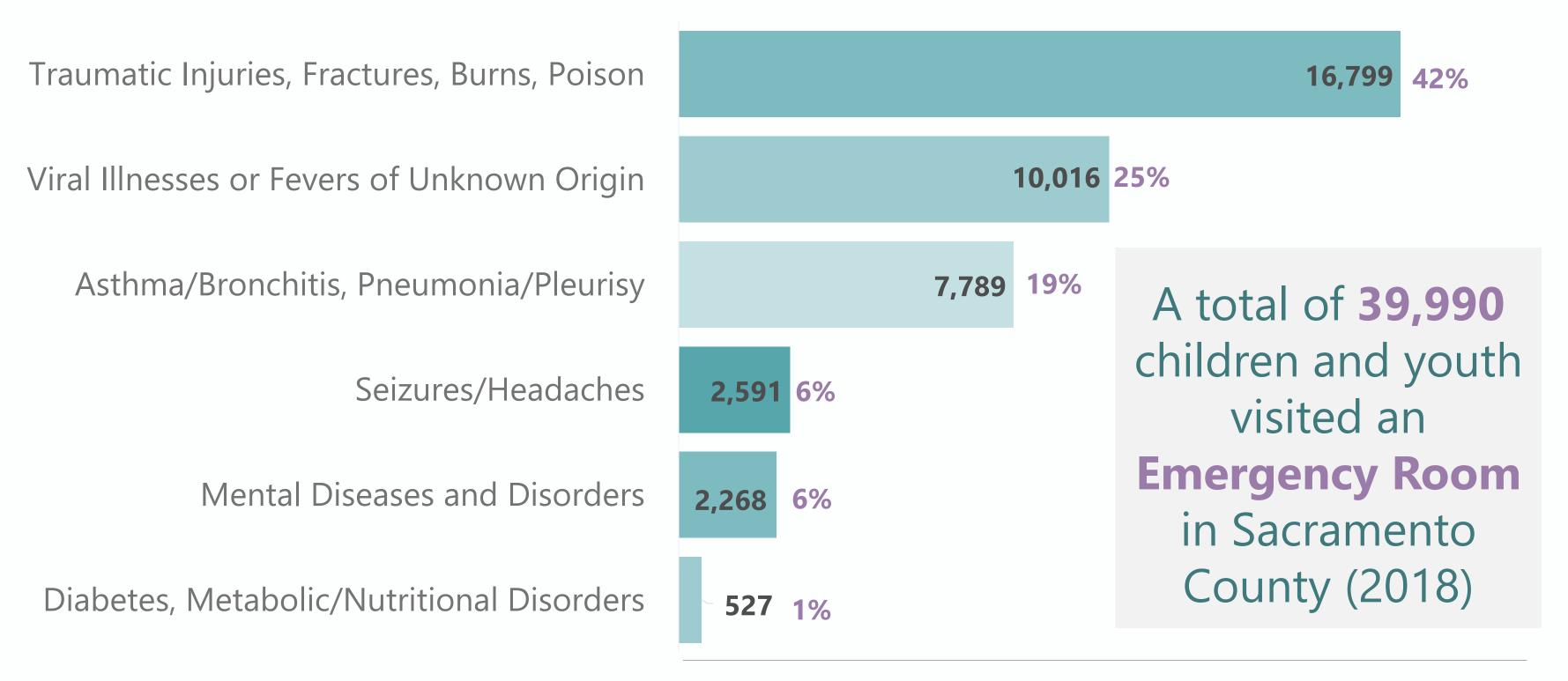


10,470 students
were experiencing
homelessness
or 4.0% of all enrolled
students in the county.

This is compared to **California**, which report a total of **4.3%** of all students experiencing homelessness.

Sacramento Co. Emergency Room Visits

by Primary Diagnosis | Children & Youth 0-17





Zoom Polls should pop up on your screen in a grey box

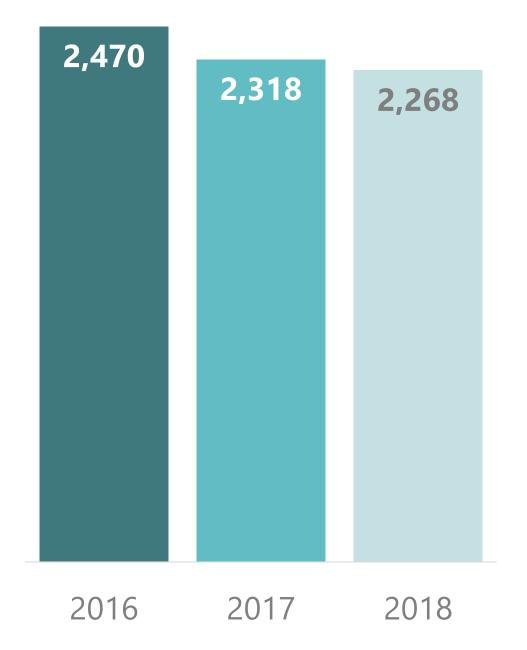
- 1. Please read the question(s) carefully
 - 2. Make your selection(s)
 - 3. Click "Submit"

HEALTH+ WELLNESS



Child & Youth Mental Health

Sacramento Co. Visits to the ER Children 0-17



Child & Youth Mental Health Care Capacity

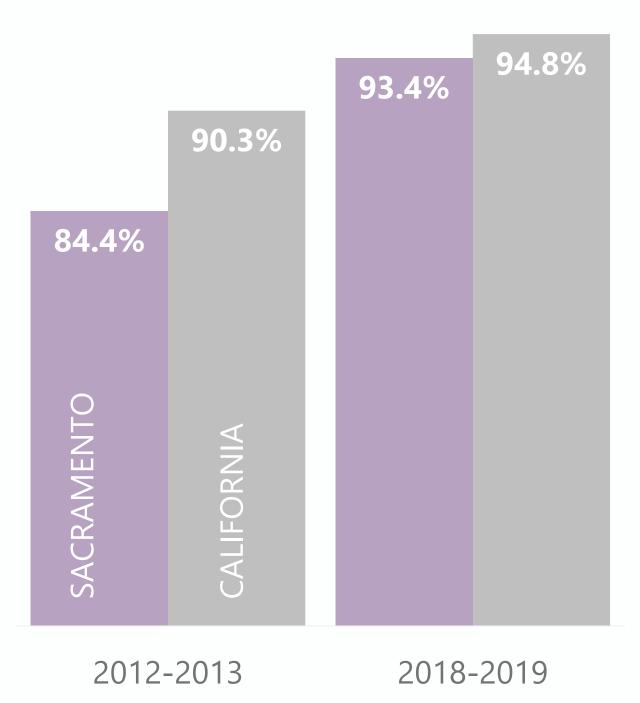
There were **57** acute care inpatient psychiatric beds for children & youth in 2016.

Sacramento Co. needs 757 beds to adequately serve our children & youth population.

CA Hospital Association | 2016

Kindergarten Immunization Status

Sacramento Co. & California



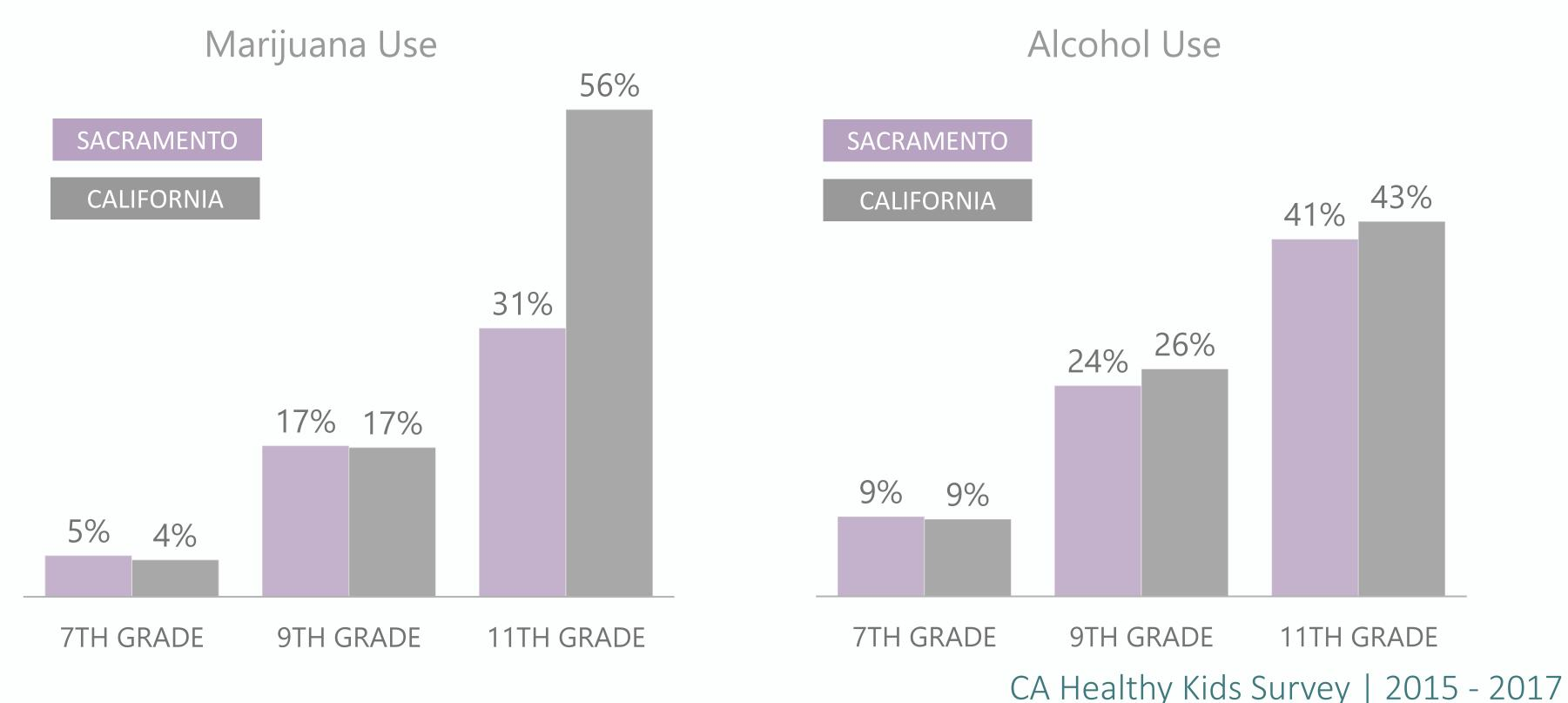
93.4% of Kindergarteners were fully immunized in 18/19 in the county.

This was slightly below the state average of 94.8%.

SOCIAL+ EMOTIONAL WELL-BEING



Sacramento Co. Marijuana/Alcohol Use Students reporting using at least once in lifetime



Adverse Childhood Experiences (ACEs)

A traumatic experience in a person's life occurring before the age of 18 that the person remembers as an adult.

Research has found a relationship between childhood exposure to traumatic events and health risk behavior and disease in adulthood

Percent of Households with Children by Number of Reported ACEs

# ACEs reported	SACRAMENTO	CALIFORNIA
0 ACEs	33%	36%
1-3 ACEs	48%	46%
4+ ACEs	19%	16%



Zoom Polls should pop up on your screen in a grey box

- 1. Please read the question(s) carefully
 - 2. Make your selection(s)
 - 3. Click "Submit"



WHAT DO YOU
THINK ABOUT
THE DATA
PRESENTED?

2.
HOW DOES IT
RELATE TO
YOUR FAMILY?

3.
WHAT
SHOULD BE
CELEBRATED?

4.
WHAT CAN BE
DONE BETTER?



Mentimeter Polls take place on Menti.com

- 1. You can use the same device or a different device (tablet, computer, cellphone, etc.)
- 2. Go to "Menti.com"
- 3. Type in the number found at the top of the screen

TIME FOR YOUR LAST ZOOM POLL

Zoom Polls should pop up on your screen in a grey box

- 1. Please read the question(s) carefully
 - 2. Make your selection(s)
 - 3. Click "Submit"



BROUGHT TO YOU BY:

SACRAMENTO COUNTY CHILDREN'S COALITION

Appointed by the Sacramento County Board of Supervisors

IN PARTNERSHIP WITH:



